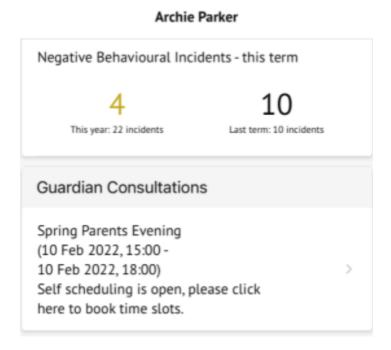
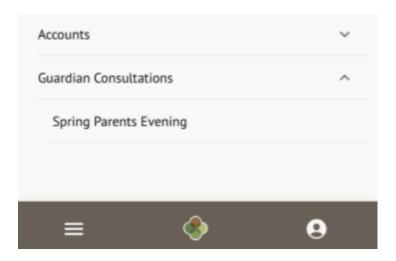
Booking Guardian Consultations (Parent's Evenings) on the Arbor App

On the main page, if your school has opened booking, you can select Guardian Consultations.

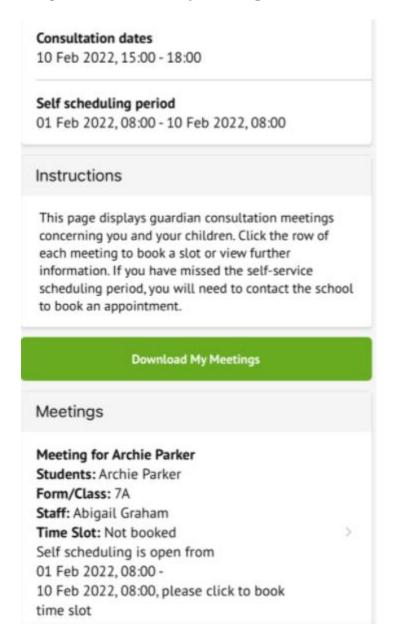


You can also use the menu. Click the menu icon at the bottom left of your screen, then select *Guardian Consultations*.



This will take you to the consultation page. You can see the dates you can book meeting slots within, and also see when you can book these slots until.

You can download a list of the meetings you have booked as a PDF by clicking on the green **Download my meetings** button.

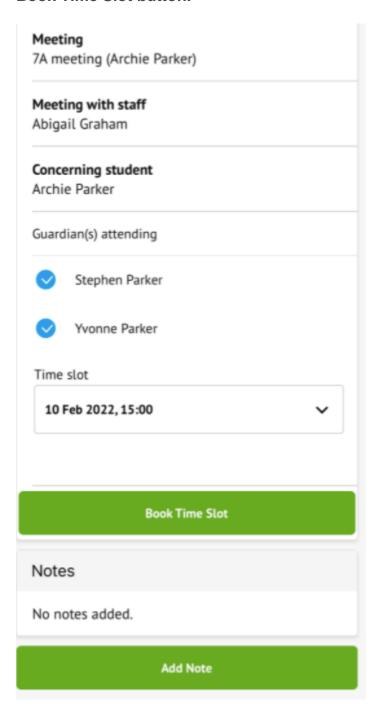


To book a meeting, click the available meeting at the bottom of the screen.

Click on the Time slot drop-down and choose the time you would like to attend the consultation, and which Primary Guardians will be attending.

If you can't select a time slot, it means the staff member has not been given a period of availability - **get in touch with your school** and ask them to add this into their setup to enable you to book a slot.

Make sure at least one guardian is ticked or you won't be able to click the Book Time Slot button.



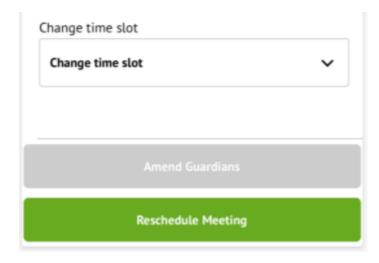
You will be asked to confirm your choice and you'll be sent an email.

Are you sure? Are you sure you want to book this time slot? A confirmation will be sent by email. Close Yes

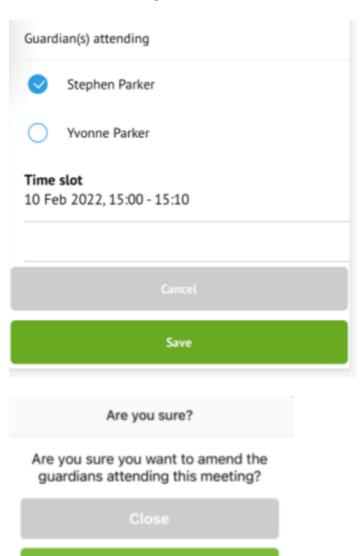
The page will then show that your booking has been successful.



You can edit your booking by returning to the page and clicking on your booking. Select a different time slot and click **Reschedule meeting** to change your slot.



Click **Amend guardians** to remove one of the child's Primary Guardians or add them back into the meeting.



Yes